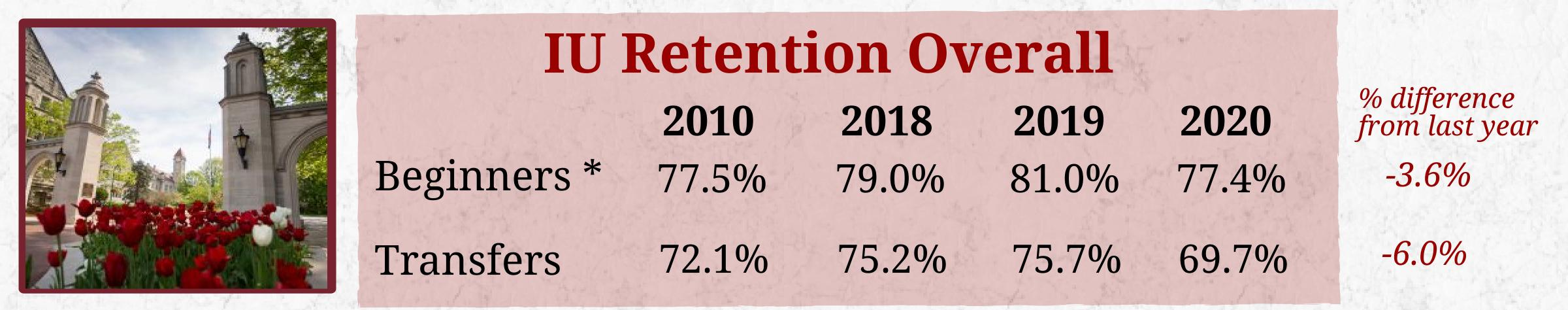
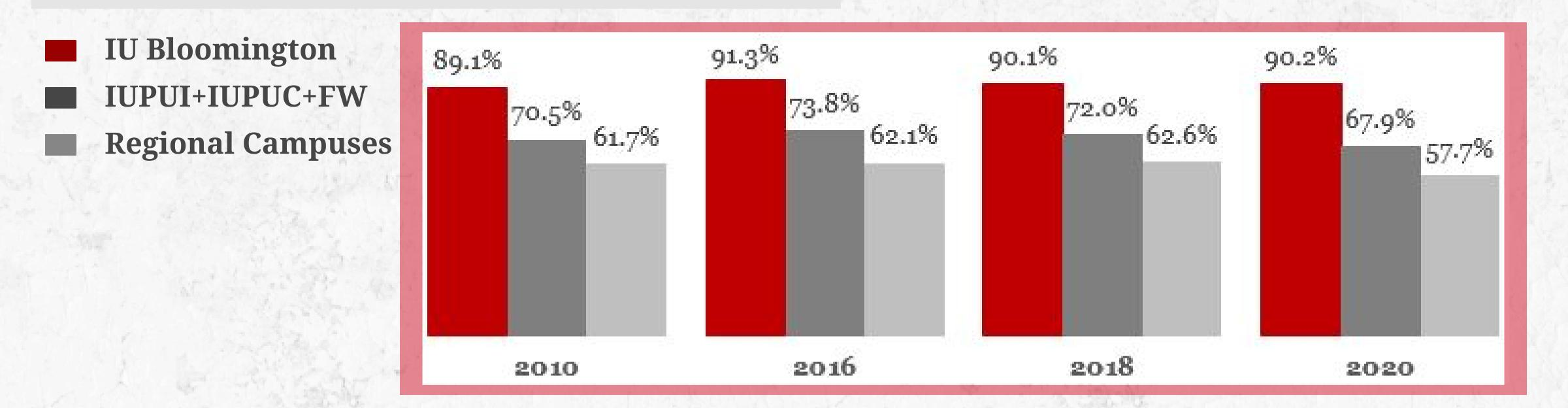
INDIANA UNIVERSITY — Fall to Fall Retention 2020 Cohort



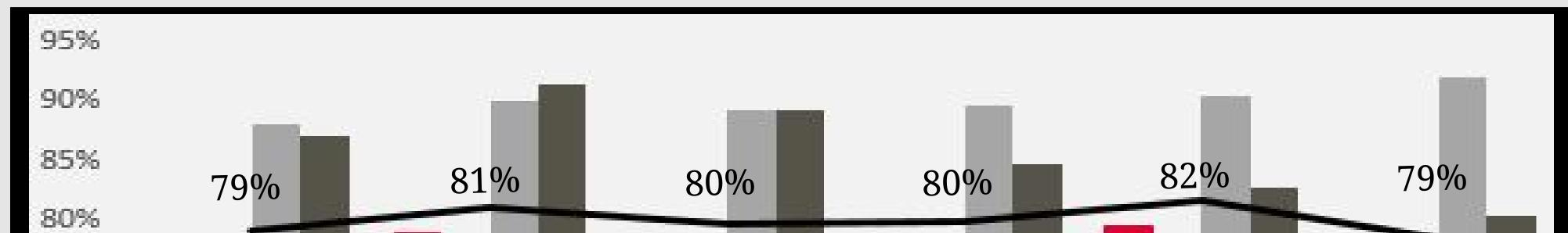
*Undergraduate, Degree-Seeking, First-Time

Retention Rates by Campus



Undergraduate, Degree-Seeking, Full-Time Beginner Retention Rates

Students of Color Compared to Overall



5%							1														
%																					
%	<mark>6%</mark> 0%	8% 7%	9%6	3%	0%		690%	6%6	9%6	7%	2%	%0	85%	80%	6%	1%	83%	3%	9%6	2%	80%
6		00 00		7	6		<u>ک</u> /	$\tilde{\mathbf{o}}$	00	7	7	6	8	8		6	∞	7	9	6	00
	20	10		201	16		2	017			20	18			20	19			20	20	
-	His	panic		Afr	rican	Ameri	can		-	Asian			In In	terna	tion	al	-	-0	vera	II.	

Populations of Concern

- First Generation
- Pell Recipients
- 21st Century Scholar
- Adult Learners > Age 25+

	2010	2018	2019	2020	% difference from last year
>	71.6%	70.5%	73.6%	65.7%	-7.9%
>	71.7%	73.0%	75.5%	71.2%	-4.3%
>	74.6%	75.9%	79.2%	73.4%	-5.8%
>	59.8%	50.0%	66.1%	48.9%	-17.2%

